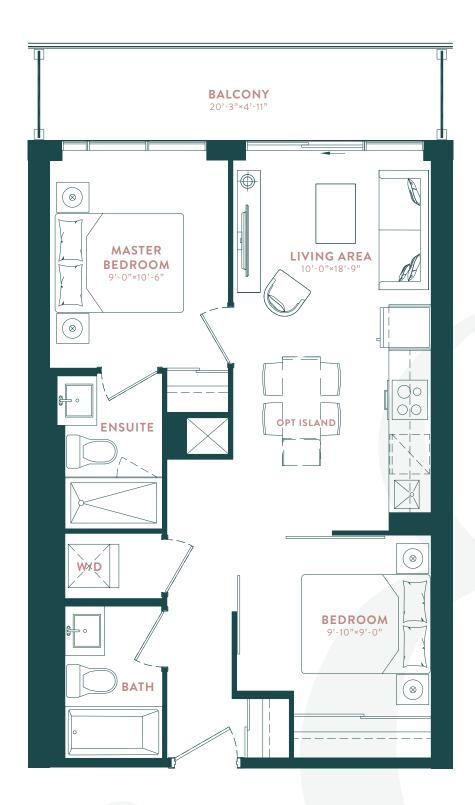
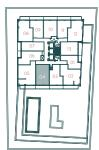


## LABATT (2A)

2 BEDROOM

SUITE: 656 SQ. FT. | OUTDOOR: 100 SQ.FT. | TOTAL: 756 SQ.FT.





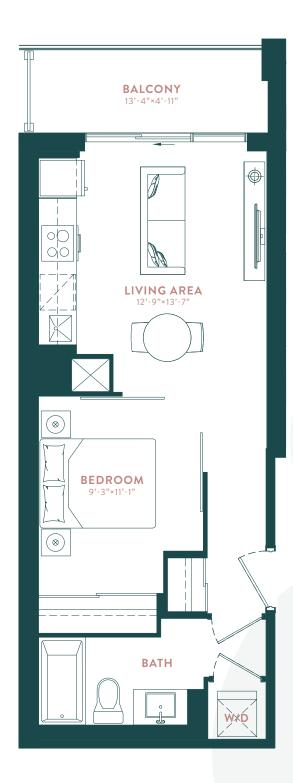
TYPICAL FLOOR

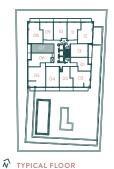


## **BROADVIEW (1A)**

1 BEDROOM

INTERIOR: 485 SQ. FT. | OUTDOOR: 66 SQ.FT. | TOTAL: 551 SQ.FT.



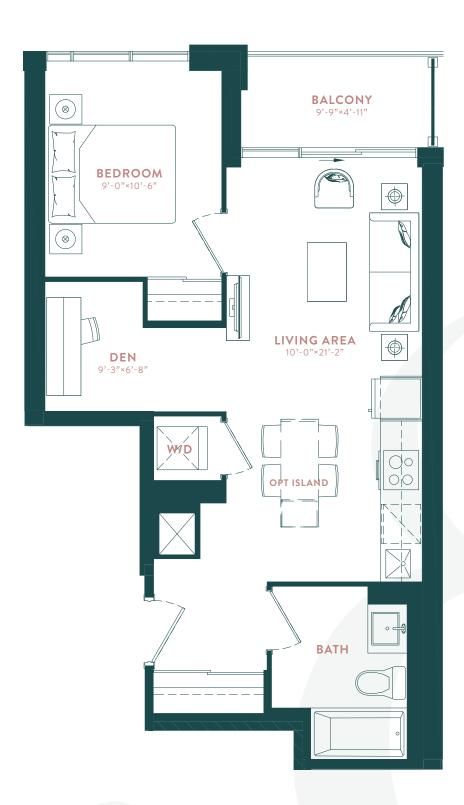




#### CORKTOWN (1P+D)

1 BEDROOM + DEN

SUITE: 590 SQ. FT. | OUTDOOR: 48 SQ.FT. | TOTAL: 638 SQ.FT.







## DANFORTH (2F)

2 BEDROOM

INTERIOR: 733 SQ. FT. | OUTDOOR: 48 SQ.FT. | TOTAL: 781 SQ.FT.







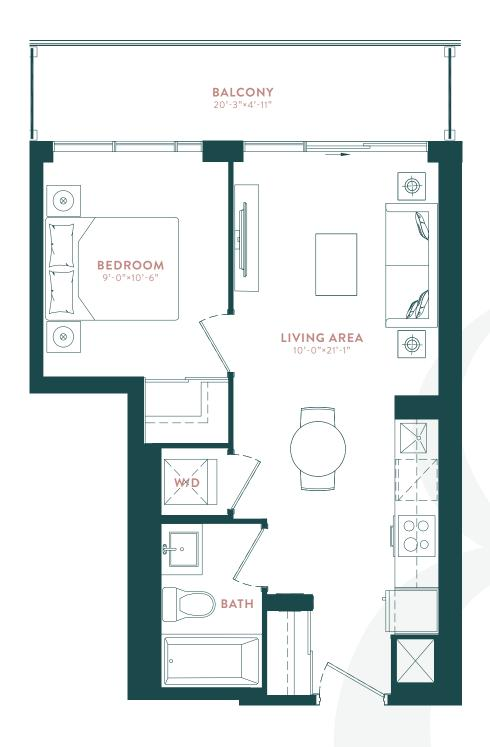




## DEFRIES (1H)

1 BEDROOM

INTERIOR: 485 SQ. FT. | OUTDOOR: 100 SQ.FT. | TOTAL: 585 SQ.FT.



#### \*MIRRORED PLAN AVAILABLE ON SELECT FLOORS. SEE SALES REP. FOR DETAILS.











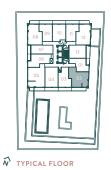


# DISTILLERY (2C+D)

2 BEDROOM + DEN

INTERIOR: 792 SQ. FT. | OUTDOOR: 110 SQ.FT. | TOTAL: 902 SQ.FT.



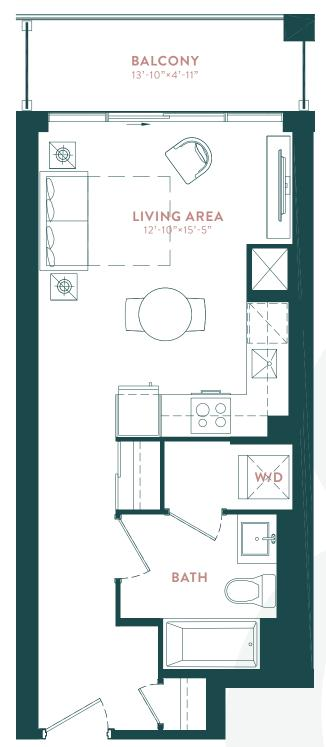




# LAWREN HARRIS (S-B)

STUDIO

SUITE: 437 SQ. FT. | TERRACE: 69 SQ.FT. | TOTAL: 506 SQ.FT.



\*MIRRORED PLAN AVAILABLE ON SELECT FLOORS. SEE SALES REP. FOR DETAILS.

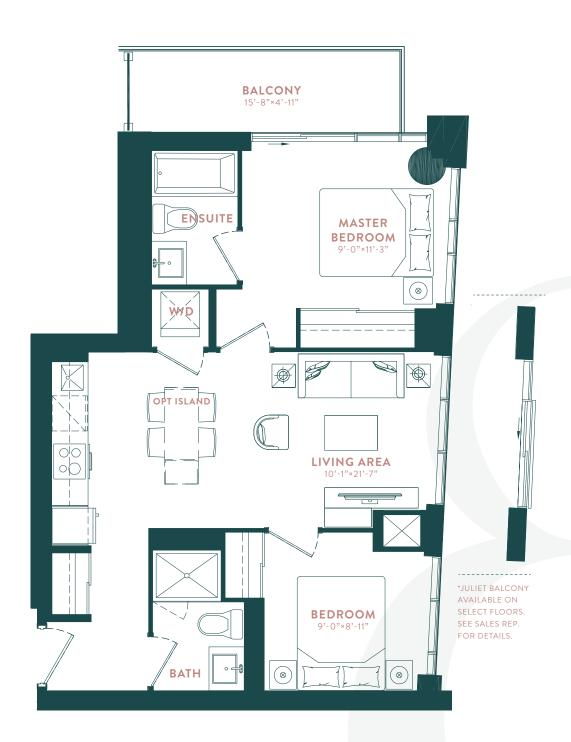




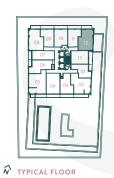
## LESLIEVILLE (2K)

2 BEDROOM

INTERIOR: 713 SQ. FT. | OUTDOOR: 77 SQ.FT. | TOTAL: 790 SQ.FT.









## LOGAN (1C+D)

1 BEDROOM + DEN

INTERIOR: 587 SQ. FT. | OUTDOOR: 69 SQ.FT. | TOTAL: 656 SQ.FT.



#### \*MIRRORED PLAN AVAILABLE ON SELECT FLOORS. SEE SALES REP. FOR DETAILS.





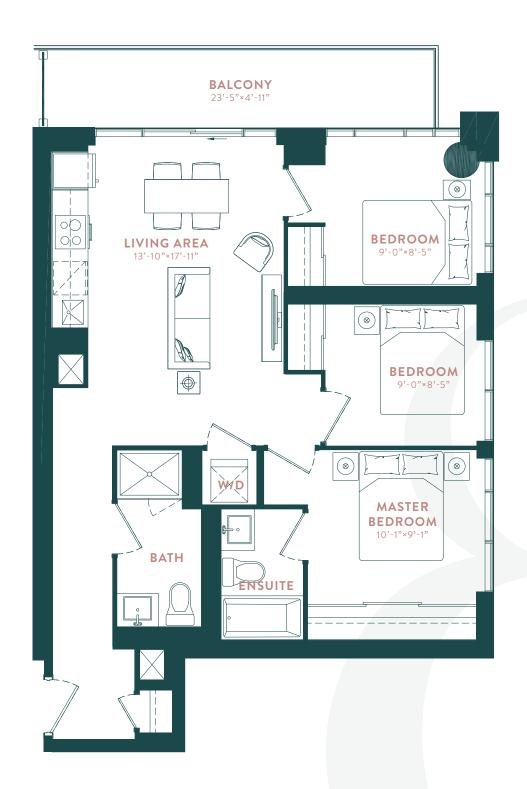




# MONTCREST (3B)

3 BEDROOM

INTERIOR: 892 SQ. FT. | OUTDOOR: 116 SQ.FT. | TOTAL: 1008 SQ.FT.

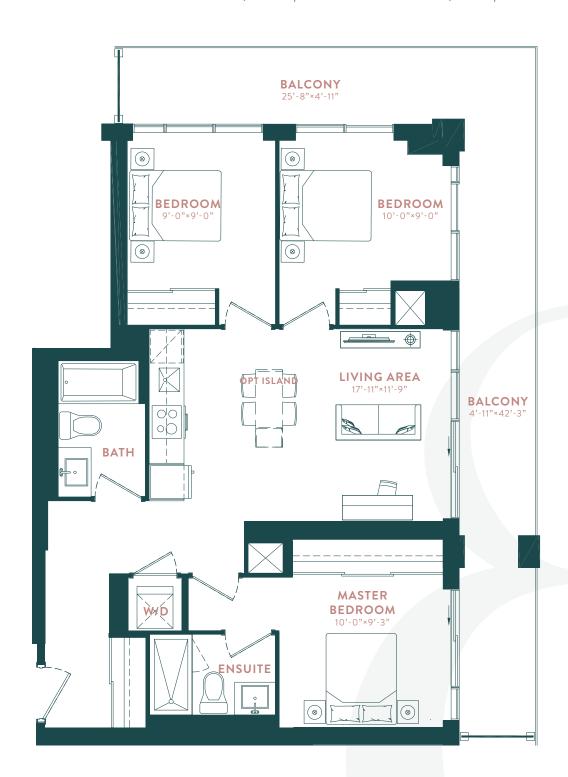








INTERIOR: 905 SQ. FT. | OUTDOOR: 310 SQ.FT. | TOTAL: 1215 SQ.FT.







# QUEEN (2E)

2 BEDROOM

INDOOR: 715 SQ. FT. | OUTDOOR: 147 SQ.FT. | TOTAL: 862 SQ.FT.



BALCONY SIZE MAY DIFFER. SEE SALES REP. FOR DETAILS.



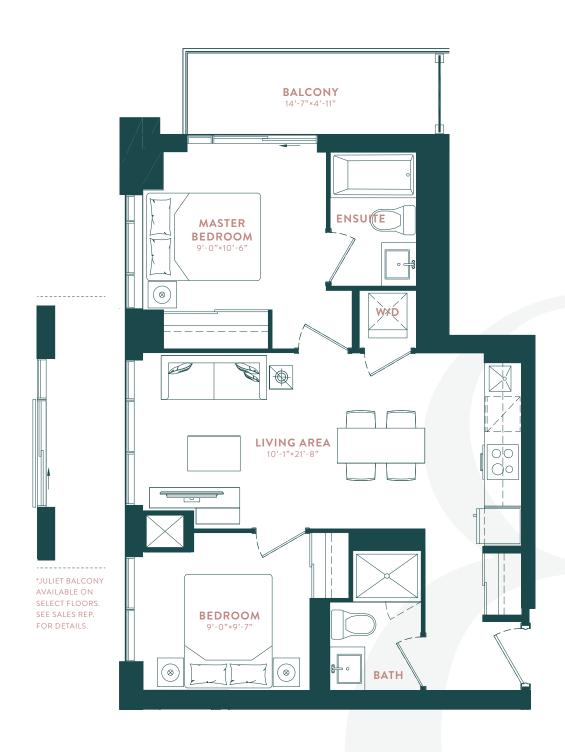




#### RIVERDALE (2J)

2 BEDROOM

INTERIOR: 699 SQ. FT. | OUTDOOR: 72 SQ.FT. | TOTAL: 771 SQ.FT.













#### THOMAS (3E)

3 BEDROOM

INTERIOR: 900 SQ. FT. | OUTDOOR: 176 SQ.FT. | TOTAL: 1076 SQ.FT.



